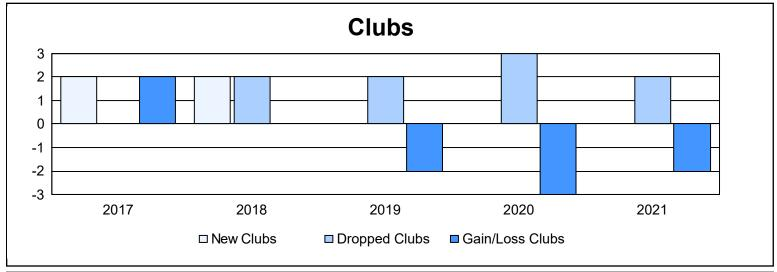
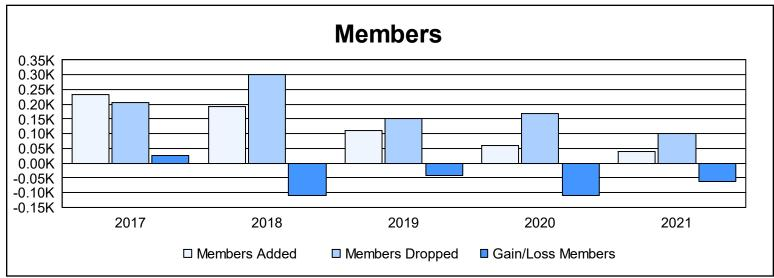
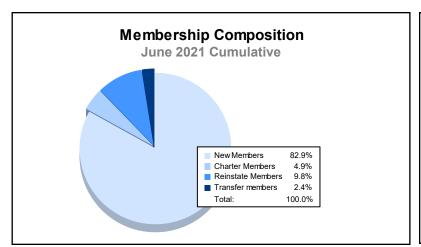
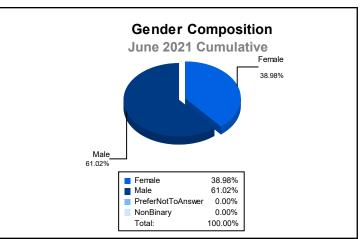
District 20 R1 As of June 2021 Cumulative

Year	New Clubs	Dropped Clubs	Gain/ Loss Clubs	New Members	Charter Members	Reinstate Members	Transfer Members	Total Member Added	Total Members Dropped	Gain/ Loss Members
2016-2017	2	0	2	77	133	17	7	234	207	27
2017-2018	2	2	0	112	72	6	1	191	301	-110
2018-2019	0	2	-2	69	30	4	7	110	153	-43
2019-2020	0	3	-3	50	0	3	6	59	169	-110
2020-2021	0	2	-2	34	2	4	1	41	102	-61
Average	1	2	-1	68	47	7	4	127	186	-59









MBR0065 Page 2 of 2 5/10/2022 2:54:36AM